

ASTRA & NOVA FLOOR PLANS

EMAAR

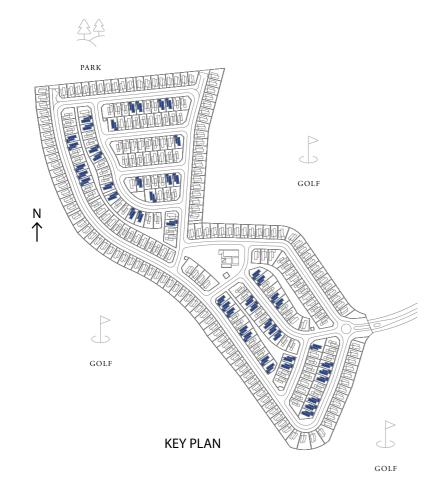




ASTRA

3 BEDROOM - A

SUITE AREA	2,308.00 SQ.FT.	214.42 SQ.M.
GARAGE AREA	500.63 SQ.FT.	46.51 SQ.M.
BALCONY AREA	181.05 SQ.FT.	16.82 SQ.M.
TOTAL AREA	2,989.67 SQ.FT.	277.75 SQ.M.

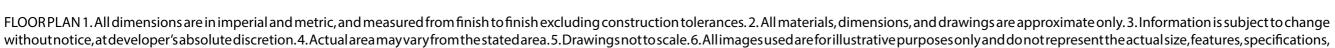


fittings, and furnishings. 7. The developer reserves the right to make revisions / alterations, at it's absolute discretion, without any liability whatsoever.





GROUND FLOOR



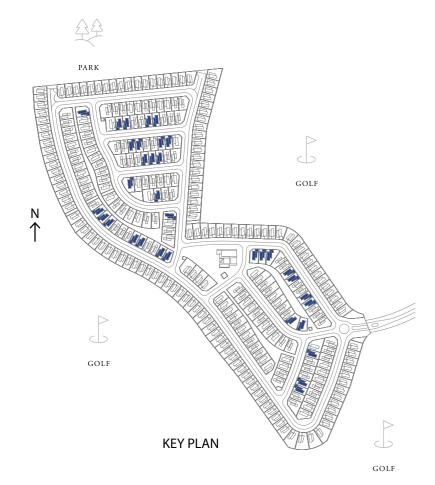




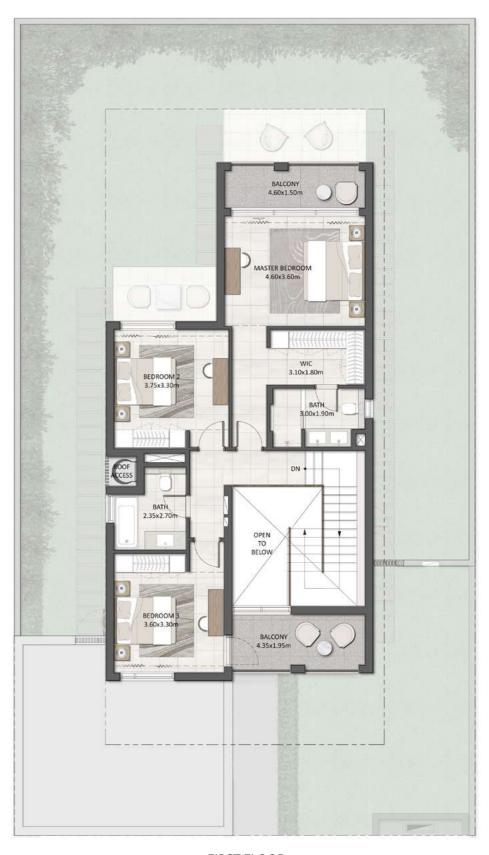


ASTRA **3 BEDROOM - B**

SUITE AREA	2,308.00 SQ.FT.	214.42 SQ.M.
GARAGE AREA	500.63 SQ.FT.	46.51 SQ.M.
BALCONY AREA	181.05 SQ.FT.	16.82 SQ.M.
TOTAL AREA	2,989.67 SQ.FT.	277.75 SQ.M.

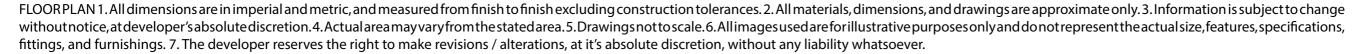






GROUND FLOOR

FIRST FLOOR









ASTRA 4 BEDROOM - A

SUITE AREA	2,431.78 SQ.FT.	225.92 SQ.M.
GARAGE AREA	487.28 SQ.FT.	45.27 SQ.M.
BALCONY AREA	188.15 SQ.FT.	17.48 SQ.M.
TOTAL AREA	3,107.22 SQ.FT.	288.67 SQ.M.

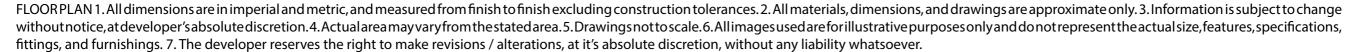






GROUND FLOOR

FIRST FLOOR



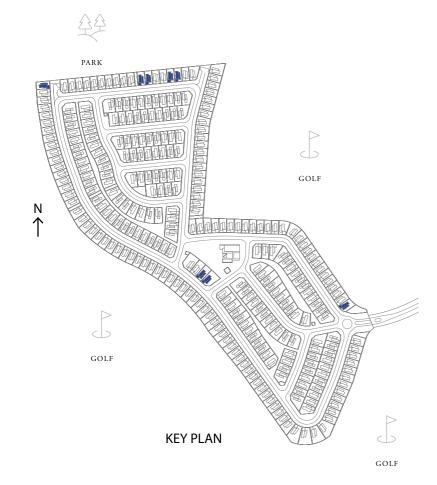






ASTRA 4 BEDROOM - B

SUITE AREA	2,431.78 SQ.FT.	225.92 SQ.M.
GARAGE AREA	487.28 SQ.FT.	45.27 SQ.M.
BALCONY AREA	188.15 SQ.FT.	17.48 SQ.M.
TOTAL AREA	3,107.22 SQ.FT.	288.67 SQ.M.

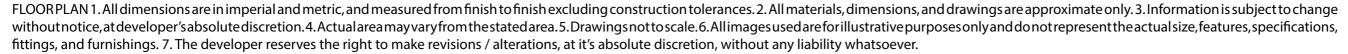






GROUND FLOOR

FIRST FLOOR





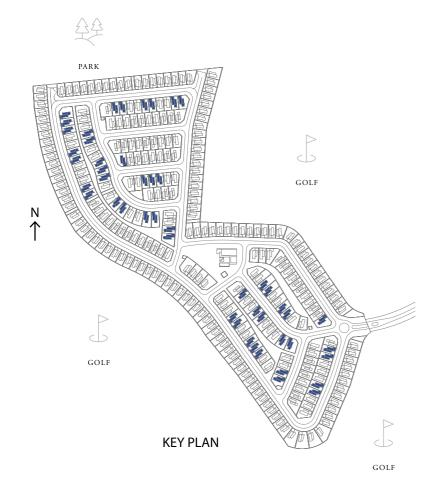




NOVA

3 BEDROOM - A

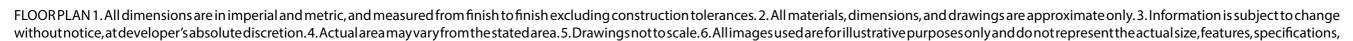
	SUITE AREA	2,355.25 SQ.FT.	218.81 SQ.M.
	GARAGE AREA	500.63 SQ.FT.	46.51 SQ.M.
	BALCONY AREA	174.38 SQ.FT.	16.20 SQ.M.
_	TOTAL AREA	3,030.25 SQ.FT.	281.52 SQ.M.







GROUND FLOOR FIRST FLOOR



fittings, and furnishings. 7. The developer reserves the right to make revisions / alterations, at it's absolute discretion, without any liability whatsoever.

EMAAR

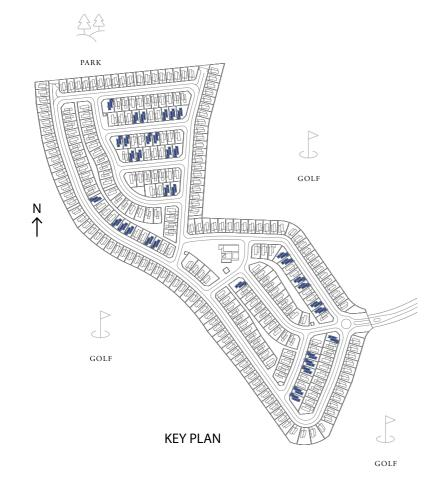




NOVA

3 BEDROOM - B

SUITE AREA	2,355.25 SQ.FT.	218.81 SQ.M.
GARAGE AREA	500.63 SQ.FT.	46.51 SQ.M.
BALCONY AREA	174.38 SQ.FT.	16.20 SQ.M.
TOTAL AREA	3,030.25 SQ.FT.	281.52 SQ.M.

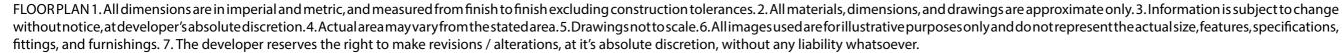






GROUND FLOOR FIRST FLOOR







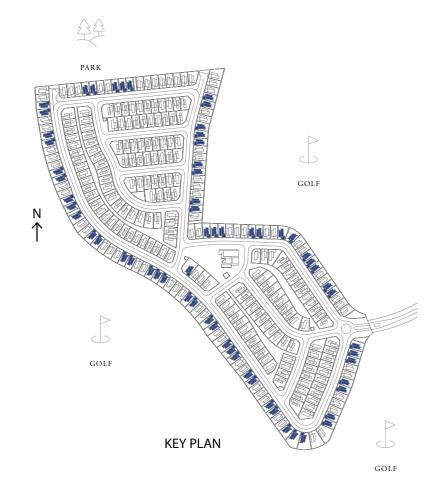




NOVA

4 BEDROOM - A

SUITE AREA	2,502.18 SQ.FT.	232.46 SQ.M.
GARAGE AREA	487.28 SQ.FT.	45.27 SQ.M.
BALCONY AREA	169.85 SQ.FT.	15.78 SQ.M.
TOTAL AREA	3,159.31 SQ.FT.	293.51 SQ.M.

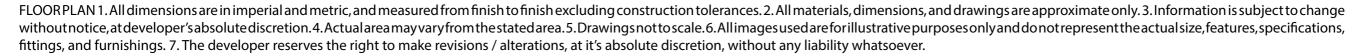






GROUND FLOOR

FIRST FLOOR





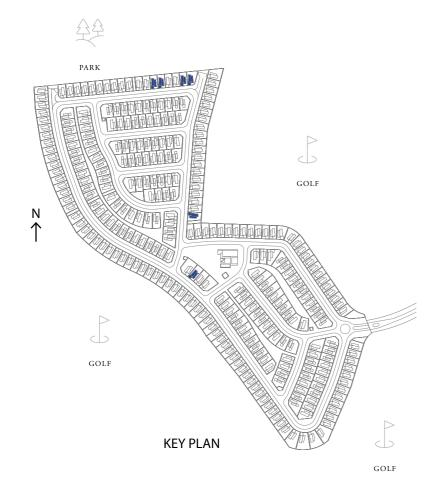




NOVA

4 BEDROOM - B

SUITE AREA	2,502.18 SQ.FT.	232.46 SQ.M.
GARAGE AREA	487.28 SQ.FT.	45.27 SQ.M.
BALCONY AREA	169.85 SQ.FT.	15.78 SQ.M.
TOTAL AREA	3,159.31 SQ.FT.	293.51 SQ.M.







GROUND FLOOR

FIRST FLOOR

